




HP350S, HP350D,
HP550S, HP550D
HP1000S, HP1000D
HYDRAULIC SEALED
HAND PUMPS

Operator Instruction Manual







## **INDEX**

SECTION	CONTENTS	PAGE NO.
1	INTRODUCTION	1
2	SAFETY INFORMATION	2-3
3	KIT COMPONENTS	4
4	TECHNICAL DATA	5
5	HOW THE HAND PUMPS WORK	6
6	INSTALLATION AND OPERATION	7-12
	6.1 HP350S, HP550S & HP1000S	7-8
	6.2 HP350D, HP550D & HP1000D	9-12
7	EXAMINATION, MAINTENANCE AND STORAGE	13
8	PARTS LISTS	14-16
9	WEIGHTS AND DIMENSIONS	17
10	TROUBLESHOOTING	18-19

# 1. INTRODUCTION

The Equalizer HP-S hydraulic single-port sealed hand pump and HP-D hydraulic twin-port sealed hand pump replace the Equalizer P142 hydraulic hand pump.

The HP350S, HP550S, HP1000S, HP350D and HP550D and HP1000D are tailored for use with Equalizer International Ltd hydraulic equipment. Their output is regulated to 700bar (10,000psi) and is delivered from an output port threaded 3/8" NPT. The HP350S and HP350D can be used with any 700 bar (10,000 psi) rated hydraulic equipment with an oil capacity of 350cc (21.35 in³) or less. The HP550S and HP550D can be used with any 700bar (10,000psi) rated hydraulic equipment with an oil capacity of 550cc (30.51 in³) or less. The HP1000S and HP1000D can be used with any 700bar (10,000psi) rated hydraulic equipment with an oil capacity of 1000cc (61.0 in³) or less.

The diaphragm oil reservoir means that, unlike conventional hand pump units, the HP-S and HP-D pump ranges are operable at all angles and are highly resistant to accidental spillage of hydraulic fluid.

# Pressure rating:

1st stage: 13.8 bar (197 psi)2nd stage: 700 bar (10,000 psi)

HP IM REV 07 06/06/2014



## 2. SAFETY INFORMATION

The operator MUST read this manual prior to using the tools.

Failure to comply with the following cautions and warnings could cause equipment damage and personal injury; read the manual fully!

Read all the following instructions, warnings and cautions carefully. Follow all safety precautions to avoid personal injury or property damage during system operation.

Equalizer International Ltd cannot be responsible for damage or injury resulting from unsafe product use, lack of maintenance or incorrect product and/or system operation. Contact Equalizer International Ltd when in doubt as to the safety precautions and applications. To protect your warranty, use only good quality hydraulic oil of the grade 15cSt.

Only people competent in the use of hydraulic equipment should use these tools.

In all installations the site safety requirements must be adhered to. ALSO the safety of the operator, and when present, any assisting personnel, is of paramount importance along with the safety of others including, when present, the general public.

These instructions are only to cover the safe operation of THE EQUALIZER HP350S, HP550S, HP1000S, HP350D, HP550D and HP1000D HYDRAULIC SEALED HAND PUMPS during normal maintenance/installation operations. All other safety aspects must be controlled by the operation supervisor.



A **CAUTION** is used to indicate correct operating or maintenance procedures and practices to prevent damage to, or destruction of equipment or other property.

A **WARNING** indicates a potential danger that requires correct procedures or practices to avoid personal injury.

A **DANGER** is only used when your action or lack of action may cause serious injury or even death.



**IMPORTANT:** Operator must be competent in the use of hydraulic equipment. The operator must have read and understood all instructions, safety issues, cautions and warnings before starting to operate the Equalizer equipment.



**WARNING:** To avoid personal injury and possible equipment damage, make sure all hydraulic components are rated to a safe working pressure of 700 bar (10,000 psi)



**WARNING:** Do not overload equipment. Overloading causes equipment failure and possible personal injury.



**CAUTION:** Make sure that all system components are protected from external sources of damage, such as excessive heat, flame, moving machine parts, sharp edges and corrosive chemicals.



**CAUTION:** Avoid sharp bends and kinks that will cause severe back-up pressure in hoses. Bends and kinks lead to premature hose failure. Do not drop heavy objects onto hoses. A sharp impact may cause internal damage to hose wire strands; applying pressure to a damaged hose may cause it to rupture. Do not place heavy weights on the hoses, or allow vehicles to roll over the hoses; crush damage will lead to premature hose failure.



**WARNING:** Immediately replace worn or damaged parts with genuine Equalizer parts. Equalizer parts are designed to fit properly and withstand rated loads. For repair or maintenance service contact your Equalizer distributor or service centre.



**DANGER:** To avoid personal injury keep hands and feet away from the tool and workpiece during operation.



**WARNING:** Always wear suitable clothing and Personal Protective Equipment (PPE).



**DANGER:** Do not handle pressurised hoses. Escaping oil under pressure can penetrate the skin, causing serious injury. If oil is injected under the skin, seek medical attention immediately.



**WARNING:** Never pressurize unconnected couplers. Only use hydraulic equipment in a connected system.



**IMPORTANT:** Do not lift hydraulic equipment by the hoses or couplers. Use the carrying handle or other means of safe transport.



**CAUTION:** Do not operate the equipment without lubricating all moving parts. Use only high pressure molybdenum disulphide grease.



# 3. KIT COMPONENTS

# **HP350S KIT COMPONENTS**

1 x HP350S Pump Unit

1 x Pressure Gauge

1 x 3/8" Port Gauge Adaptor

1 x Instruction Manual

1 x Cardboard Packaging

Product Code: HP350SMIN

## **HP550S KIT COMPONENTS**

1 x HP550S Pump Unit

1 x Pressure Gauge

1 x 3/8" Port Gauge Adaptor

1 x Instruction Manual

1 x Cardboard Packaging

Product Code: HP550SMIN

## HP1000S KIT COMPONENTS

1 x HP1000S Pump Unit

1 x Pressure Gauge

1 x 3/8" Port Gauge Adaptor

1 x Instruction Manual

1 x Cardboard Packaging

Product Code: HP1000SMIN



# **HP350D KIT COMPONENTS**

1 x HP350D Pump Unit

2 x Pressure Gauge

2 x 3/8" Port Gauge Adaptor

1 x Instruction Manual

1 x Cardboard Packaging

Product Code: HP350DMIN

## HP550D KIT COMPONENTS

1 x HP550D Pump Unit

2 x Pressure Gauge

2 x 3/8" Port Gauge Adaptor

1 x Instruction Manual

1 x Cardboard Packaging

Product Code: HP550DMIN

## HP1000D KIT COMPONENTS

1 x HP1000D Pump Unit

2 x Pressure Gauge

2 x 3/8" Port Gauge Adaptor

1 x Instruction Manual

1 x Cardboard Packaging

Product Code: HP1000DMIN





# 4. TECHNICAL DATA

STAGE I		HP350S	HP550S	HP1000S
PUMP TYPE	-	TWO SPEED	TWO SPEED	TWO SPEED
PRESSURE RATING 1st		13.8bar (197psi)	13.8bar (197psi)	13.8bar (197psi)
	2nd	700bar (10,000psi)	700bar (10,000psi)	700bar (10,000psi)
NOMINAL OIL CAPACITY		350cc (21.4in³)	550cc (33.6in³)	1000cc (61.0in³)
USABLE OIL CAPACITY		300.0cc (18.3in <sup>3</sup> )	580.0cc (35.4in <sup>3</sup> )	1110.0cc (67.7in³)
OIL VOLUME PER	1st	3.62cc (0.221in³)	3.62cc (0.221in³)	3.62cc (0.221in³)
STROKE	2nd	0.77cc (0.046in <sup>3</sup> )	0.77cc (0.046in <sup>3</sup> )	0.77cc (0.046in <sup>3</sup> )
MAX HANDLE EFFORT		33kgf (72.75lbf)	25kgf (55.12lbf)	21kgf (46.30lbf)
PISTON STROKE		18.0mm (0.71")	18.0mm (0.71")	18.0mm (0.71")
HYDRAULIC OIL		Grade 15 cSt	Grade 15 cSt	Grade 15 cSt

STAGE		HP350D HP550D		HP1000D	
PUMP TYPE		TWO SPEED	TWO SPEED	TWO SPEED	
PRESSURE RATING	1st	13.8bar (197psi)	13.8bar (197psi)	13.8bar (197psi)	
	2nd	700bar (10,000psi)	700bar (10,000psi)	700bar (10,000psi)	
NOMINAL OIL CAPACITY		350cc (21.4in³)	550cc (33.6in³)	1000cc (61.0in³)	
USABLE OIL CAPACIT	Υ	300.0cc (18.3in³)	580.0cc (35.4in³)	1110.0cc (67.7in³)	
OIL VOLUME PER	1st	3.62cc (0.221in <sup>3</sup> )	3.62cc (0.221in³)	3.62cc (0.221in³)	
STROKE	2nd	0.77cc (0.046in <sup>3</sup> )	0.77cc (0.046in <sup>3</sup> )	0.77cc (0.046in <sup>3</sup> )	
MAX HANDLE EFFORT		33kgf (72.75lbf)	25kgf (55.12lbf)	21kgf (46.30lbf)	
PISTON STROKE		18.0mm (0.71")	18.0mm (0.71")	18.0mm (0.71")	
HYDRAULIC OIL		Grade 15 cSt	Grade 15 cSt	Grade 15 cSt	



# 5. HOW THE HAND PUMPS WORK

**1.** The release valve is closed fully by rotating clockwise until hand tight



2. The pump handle is raised, which creates a vacuum in the piston chamber which sucks oil from the reservoir into the chamber



3. The pump handle is depressed, which pumps the oil from the chamber through the outlet port and into the system to which the pump is connected



4. Steps 2 & 3 are repeated, which will pump oil into the system until the maximum pressure of 10,000 psi (700 bar) is achieved, at which point the safety release valve will open and the oil will cycle back to the reservoir





# 6. INSTALLATION AND OPERATION

# 6.1 HP350S, HP550S & HP1000S

# 1


#### **WARNING:**

Never attempt to pressurise the pump when the pressure gauge is not connected or the pump is not connected to a system!

#### **DANGER:**

Always check the hydraulic system in which the pump is to be used is rated for 10,000 psi (700 bar). Over pressurising a hydraulic system will result in component failure and personal injury!

1. Prior to using the pump the hydraulic gauge must be fitted.
push the male connector on the gauge and female connector on the gauge adaptor together fully and rotate the locking ring counterclockwise until fully tight.



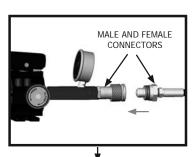
2. Ensure the hydraulic system you wish to pressurise has been bled and is free from air and leaks.

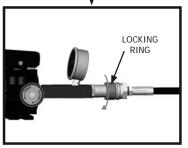
Connect the pump into the system using the screw connector supplied with the pump, push the male and female connectors together fully and rotate the locking ring clockwise until fully tight.



## WARNING:

Never disconnect the pump or other components when the system is pressurised







**3.** Close the release valve fully by rotating clockwise until hand tight



4. Pressurise the system by raising and depressing the pump handle until the desired pressure is indicated on the pressure gauge N.B. max. pressure 10,000 psi (700 bar)



**5.** To depressurise the system, gently open the release valve by rotating the release knob anti-clockwise



**6.** Once the system has been fully depressurised, the pump can be disconnected by unscrewing the connectors.



# 6.2 HP350D, HP550D & HP1000D

The HP350D, HP550D and HP1000D pumps have been designed for use with Equalizer maxi kit systems, however the HP350D can be used in any situation where 2 separate hydraulic systems require to be pressurised and controlled independently by the same operator.

#### **WARNING:**




Never attempt to pressurise the pump when the gauge is not connected or the pump is not connected to a system!

#### DANGER


Always check the hydraulic system in which the pump is to be used is rated for 10,000 psi (700 bar). Over pressurising a hydraulic system will result in component failure and personal injury!


1. Prior to using the pump the hydraulic gauges must be fitted.
push the male connector on the gauges and female connector on the gauge adaptors together fully and rotate the locking ring counterclockwise until fully tight.





wish to pressurise have been bled and are free from air and leaks.
Connect the pump into the systems using the screw connectors supplied with the pump, push the male and female connectors together fully and rotate the locking rings clockwise until fully tight.





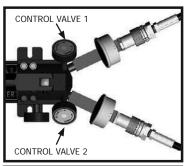


#### WARNING:

Never disconnect the pump or other components when the system is pressurised




3. The HP-S pumps are fitted with two control valves and a release valve. This enables the operator to adjust the pressure on both hydraulic systems independently or simultaneously.





a.

If control valves 1 and 2 are set to the fully open position and the release valve is screwed fully home, when the pump handle is raised and lowered both hydraulic systems will be pressurised to an equal pressure (max. pressure 10,000 psi (700 bar))










# b.

If control valve 1 is open and control valve 2 is closed with the release valve screwed fully home, when the pump handle is raised and lowered only the system connected to control valve 1 will be pressurised (max. pressure 10,000 psi (700 bar))








## C.

If control valve 2 is open and control valve 1 is closed with the release valve screwed fully home, when the pump handle is raised and lowered only the system connected to control valve 2 will be pressurised (max. pressure 10,000 psi (700 bar))









## d.


If after pressurising one system the control valve for the unpressurised system is opened then the pressure in both systems will adjust until they are equal



## 4.

### a.


To depressurise both systems simultaneously open both control valves and gently open the release valve by rotating the release knob anti-clockwise



## b.

To depressurise only one system open only the control valve for that system and gently open the release valve by rotating the release knob anti-clockwise

of the systems the appropriate control can be closed to hold one system at a fixed pressure while the pressure in the other system can be increased by raising and lowering the pump handle or decreased by opening the release valve



**6.** Once both systems have been fully depressurised the pump can be disconnected by unscrewing the couplers





# 7. EXAMINATION, MAINTENANCE AND STORAGE

- On return from each job and before allocation against subsequent work the hand pumps should be examined to ensure that they are serviceable.
- Any missing or damaged items are to be replaced as soon as possible and prior to the pump being used again.
- Store the pump in a cool dry place and ensure all machined surfaces are greased.
- Grease all moving parts each and every time the pump is used.

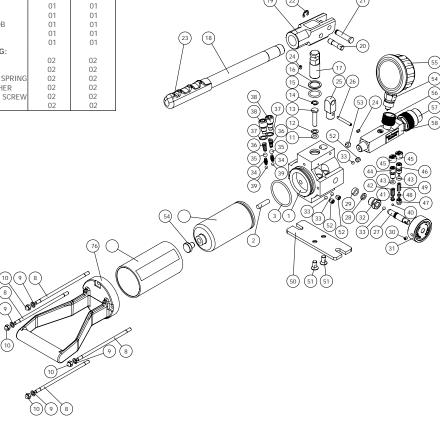


# 8. PARTS LISTS

# HP350S HYDRAULIC SINGLE-PORT SEALED HAND PUMP

ITEM	PART No.	DESCRIPTION	KIT OUANTITY	PUMP OUANTITY
01	710101-01	PUMP HOUSING	20/11/1111	01
01	715101-01	SERVICE KIT A:		01
02	/15100-01	- OIL FILTER	01	01
03		- O-RING	01	01
03		- RESERVOIR BLADDER	01	01
05		- REFILLING PLUG	01	01
06	710601-01	RESERVOIR	01	01
00	725200-01	SERVICE KIT B:		01
07	723200-01	- TAIL BASE	01	01
08		- SCREW	04	04
09		- SPRING WASHER	04	04
10		- NUT	04	04
10	715300-01	SERVICE KIT C:	04	04
11	713300-01	- O-RING	01	01
12		- BACK-UP RING	01	01
13		- PUMP PISTON	01	01
14		- SNAP RING	01	01
15		- O-RING	01	01
16		- BACK-UP RING	01	01
17		- PUMP PISTON	01	01
17	715400-01	SERVICE KIT D:	01	01
18	713400-01	- HANDLE	01	01
19		- YOKF	01	01
20		- PISTON PIN	01	01
21		- YOKE PIN	01	01
22		- RETAINING RING	01	01
23		- HANDLE GRIP	01	01
24		- SCRFW	01	01
	715500-01	SERVICE KIT E:		Ŭ.
25	710000 01	- YOKE BASE	01	01
26		- SPRING PIN	01	01
	715600-01	SERVICE KIT F:		
27		- RELEASE VALVE	01	01
		SCREW		
28		- WASHER	01	01
29		- SEAL	01	01
30		- SCREW	01	01
31		- RELEASE KNOB	01	01
32		- COUPLERS	01	01
33		- CHECK BALL	01	01
	715700-01	SERVICE KIT G:		
34		- SPRING	02	02
35		- STEEL BALL	02	02
36		- OUTLET BALL SPRING	02	02
37		- COPPER WASHER	02	02
38		- VALVE COVER SCREW	02	02
39		- STEEL BALL	02	02

ITFM	PART No.	DESCRIPTION	KIT	PUMP
TTLIVI	FART NO.	DESCRIPTION	QUANTITY	QUANTITY
	715800-01	SERVICE KIT H:		
40		- STEEL BALL	01	01
41		- SPRING END CAP	01	01
42		- L.P. SPRING	01	01
43		- O-RING	02	02
44		- OVERLOAD COVER	01	01
		SCREW		
45		- CAP	02	02
46		- OVERLOAD COVER	01	01
		SCREW		
47		- CONE SEATO	1	01
48		- CONE	01	01
49		- LONG SEPARATOR	01	01
		SPRING		
	715900-01	SERVICE KIT I:		
50		- BASE PLATE	01	01
51		- SCREW	02	02
	716100-01	SERVICE KIT K:		
52		- SCREW	04	03
53		- SCREW	01	01
24		- SCREW	01	01
33	716200-01	- CHECK BALL SERVICE KIT L:	04	03
54	710200-01	- GAUGE COUPLER	01	01
34		MAI F	01	01
55		- GAUGF	01	01
55	716300-01	SERVICE KIT M:	01	01
56	710300-01	- GAUGE COUPLER	01	01
30		FFMALF	01	UI
57		- COUPLER	01	01
58		- GAUGE PORT	01	01
30		ADAPTOR	31	"

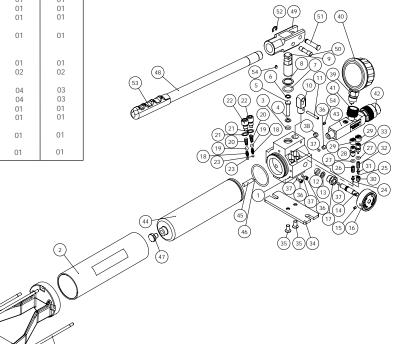




# HP550S HYDRAULIC SINGLE-PORT SEALED HAND PUMP

ITFM	PART No.	DESCRIPTION	KIT	PUMP
TTEIVI	TAKT NO.	DESCRIPTION	QUANTITY	QUANTITY
01	710101-01	PUMP HOUSING		01
02	730601-01	RESERVOIR		01
	715300-01	SERVICE KIT C:		
03		- O-RING	01	01
04		- BACK-UP RING	01	01
05		- H.P. PISTON	01	01
06 07		- SNAP RING - O-RING	01 01	01 01
08		- BACK-UP RING	01	01
09		- L.P. PISTON	01	01
0.9	715500-01	SERVICE KIT E:	01	01
10	713300-01	- YOKE BASE	01	01
11		- SPRING PIN	01	01
	715600-01	SERVICE KIT F:	01	01
12	713000 01	- SEAL	01	01
13		- WASHER	01	01
14		- RELEASE VALVE	01	01
		SCREW		
15		- SCREW	01	01
16		- RELEASE KNOB	01	01
17		- COUPLERS	01	01
37		- CHECK BALL	01	01
	715700-01	SERVICE KIT G:		
18		- SPRING	02	02
19		- STEEL BALL	02	02
20		- OUTLET BALL SPRING	02	02
21		- COPPER WASHER	02	02
22		- VALVE COVER SCREW	02	02
23	745000 04	- STEEL BALL	02	02
24	715800-01	SERVICE KIT H: - STEEL BALL	01	01
25		- SPRING END CAP	01	01
26		- L.P. SPRING	01	01
27		- O-RING	02	02
28		- OVERLOAD COVER	01	01
20		SCREW	01	
29		- CAP	02	02
30		- CONE SEAT	01	01
31		- CONE	01	01
32		- LONG SEPARATOR	01	01
		SPRING		
33		- OVERLOAD COVER SCREW	01	01
	715900-01	SERVICE KIT I:		
34		- BASE PLATE	01	01
35		- SCREW	02	02
	716100-01	SERVICE KIT K:		00
36		- SCREW	04	03 03
37		- CHECK BALL	04	03
38 54		- SCREW - SCREW	01 01	01
54	716200-01	SERVICE KIT L:	U U I	01
39	/10200-01	- GAUGE COUPLER	01	01
40		MALE - GAUGE	01	01

ITEM	PART No.	DESCRIPTION	KIT QUANTITY	PUMP QUANTITY
	716300-01	SERVICE KIT M:		
41		- GAUGE COUPLER	01	01
		FEMALE		
42		- COUPLER	01	01
43		- PORT GAUGE	01	01
		ADAPTOR		
	735100-01	SERVICE KIT N:		
44		- RESERVOIR BLADDER	01	01
45		- OIL FILTER	01	01
46		- O-RING	01	01
47		- REFILLING PLUG	01	01
	735300-01	SERVICE KIT O:		
48		- HANDLE	01	01
49		- YOKE	01	01
50		- PISTON PIN	01	01
51		- YOKE PIN	01	01
52		- RETAINING RING	01	01
53		- HANDLE GRIP	01	01
54		- SCREW	01	01
	735200-01	SERVICE KIT P:		
55		- SCREW	04	04
56		- TAIL BASE	01	01
57		- SPRING WASHER	04	04
58		- NUT	04	04





# HP1000S HYDRAULIC SINGLE-PORT SEALED HAND PUMP

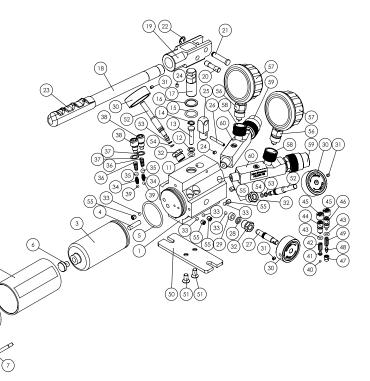
1 7 71001-01 AN CHETER 1 1 55 7700-01 F RELAS VAVE SCRIVI 1 3 70703-01 AN AN CHETER 1 1 55 7700-01 F F RELAS VAVE SCRIVI 1 4 SS000-10 AN SERIANG PUG 1 1 57 7700-01 F F RELAS VAVE SCRIVI 1 5 7700-01 T RESPONDENCE HADDER 100 1 1 57 7700-01 F F WASHER 1 1 5 7700-01 AN SERIANG PUG 1 1 58 7700-01 F WASHER 1 1 5 7700-01 AN SERIANG PUG 1 1 59 7000-01 F SSAL T 1 6 6 5000-01 F SSENORI 100 1 1 59 7000-01 F SSAL T 1 6 7 7 7700-01 F WASHER 1 1 7 7700-01 F SSENORI 100 AN SERIANG PUG 1 1 59 7000-01 F SSAL T 1 6 7 7 7700-01 F WASHER 1 1 8 5000-01 F SSENORI 100 AN SERIANG PUG 1 1 59 7000-01 F SSAL T 1 6 7 7 7700-01 F WASHER 1 1 6 7 7 7 7000-01 F WASHER 1 1 6 7 7 7 7000-01 F WASHER 1 1 6 7 7 7 7000-01 F WASHER 1 1 6 7 7 7 7 7 7 7 7 7 7 7 7 7 7 7 7 7	1   Trittoria   -   PAMP-HOSISNIC   1   55   Tri2001-01   F   RELEAS RAVIS CERVI	ITENANIO.	DARTNO	IVIT	DECORIDION	OT/	ITENANIO	DADTNO	IZIT	DECODIDITION	OTV.	٦
2 770001-01 AAN OLIFIERR 1 55 77200-10 / F RELEASE VALYS SCREWY 1 4 550001-01 AAN OLIFICATION 1 55 7720-01 / F COUNTESS 1 1 4 550001-01 AAN SERILING FULD 1 55 7720-01 F SAL SERVIN 1 5 7720-01 F SAL SERVIN 1 5 77 7720-01 F SAL SERVIN 1 5 77 7720-01 F SAL SERVIN 1 5 95 30500-01 AM SERVIN 1 5 95 30500-01 M F SAL	2 71/0201-01 AAN OUT-TURE 1 1 55 71/201-01 F RELAXE VALVE SCREWN 1 4 50/0001-01 AAN OUT-TURE 1 1 55 71/201-01 F COURTES 1 5 71/091-01 AAN REPLIANCEURG 1 1 55 71/201-01 F WASHER 1 6 50/0002-01 AAN REPLIANCEURG 1 1 55 71/201-01 F WASHER 1 6 50/0002-01 AAN REPLIANCEURG 1 1 55 71/201-01 F SEAL 1 6 50/0002-01 AAN REPLIANCEURG 1 1 55 71/201-01 F SEAL 1 8 50/0002-01 U SCREWN 4 1 9 70/000-01 B/P STAR BASE 1 1 62 80/0002-01 M PORT CAUGE ADAPTOR 1 10 71/001-01 B/P WUT 4 4 10 71/001-01 B/P WUT 4 4 11 71/201-01 B/P WUT 4 4 11 71/201-01 B/P WUT 4 50/000 1 1 13 71/201-01 B/P WUT 4 50/000 1 1 14 71/201-01 B/P WUT 4 50/000 1 1 15 71/201-01 C C SAACSUP BRIG 1 16 71/201-01 C C SAACSUP BRIG 1 17 71/201-01 C C SAACSUP BRIG 1 18 71/201-01 C C SAACSUP BRIG 1 19 71/201-01 C C SAACSUP BRIG 1 19 71/201-01 C C SAACSUP BRIG 1 19 71/201-01 C C SAACSUP BRIG 1 10 71/201-01 C C SA	ITEM NO.	PART NO	KIT	DESCRIPTION  DUMP HOUSING	QTY.	ITEM NO		KIT E/I	DESCRIPTION  DELEASE KNOR	QTY.	_
3 7/700541 A/N C-RNG 1 56 7/700541 A/N C-RNG 1 5 7/700541 A/N C-RNG 1 5 7/700541 A/N REFLING RIJOG 1 5 7/700541 F	3 7/7000401 ANI CARNO 1 F SERVICE 1000 1 T SERVICE HADDER 1 SERVICE 1000 1 T SERVICE HADDER 1 SERVICE 1000 1 T SERVICE HADDER 1 SERVICE HA					_					<u> </u>	-
4 S20001-01 T RESERVOR BADDER 1000 1 S 77 17261-01 F WASHER 1 S 250002-01 AN BELLING PLUG 1 S 90 300500-01 M PORT GALICA ADAPTOR 1 T T T T T T T T T T T T T T T T T T	4 SCO001-01 T					_					1	+
5 71/050101 AAN REFILING FUND 1 58 71/250101 F C SSENOR 100 1 59 3005201 M PORT CAUGA ADAPTOR 1 1 7 1 1 1 1 1 1 1 1 1 1 1 1 1 1 1 1	5 7 TOGRIGHO ANN BREALING RULG 1 58 171201 O1 F C SERVICE RULG 1 7 7 TOGRIGHO 1 1 7 9 30 2020 O1 M PORT CAUGA ADAPTOR 1 7 7 TOGRIGHO 1 1 9 9 20 7020 O1 M PORT CAUGA ADAPTOR 1 1 8 2 2 2 2 2 2 2 2 2 2 2 2 2 2 2 2 2					_						-
7 7 70701 01 BP	7 11/07/101 BPP TABLASE 1 6 2 07/02/63 01 . HP1000S STICKER 1 8 50003 01 U SCREW 4 9 70/07/09 01 BPP SYRNO MASHEM 10 71/09/0 01 BPP NJT 4 4 110 71/2801-01 FF/FR CHECK BALL 4 111 71/2801-01 FF/FR CHECK BALL 4 112 71/2801-01 FF/FR CHECK BALL 4 112 71/2801-01 FF/FR CHECK BALL 4 113 71/2801-01 FF/FR CHECK BALL 4 114 71/1001-01 C O. SCREW 2 114 71/001-01 C O. SRNG 1 15 71/1001-01 C O. SRNG 1 16 71/1001-01 C O. SRNG 1 17 71/1001-01 C O. SRNG 1 18 71/1001-01 C O. SRNG 1 19 71/1001-01 C O. SRNG 1 19 71/1001-01 C O. SRNG NOT 1 19 71/1001-01 C C SACK-UP BING 1 10 71/1001-01 D/O SESTANING RING 1 10 71/	5		A/N		_					_	-
8 SO003 01 U SCREW 4 7 70700 10 PP SONNE WASHER 1 10 770901-01 BPP NUT 4 11 770801-01 BPP NUT 4 11 770801-01 BPP NUT 4 11 770801-01 FV/R CHICK BALL 4 12 773201-03 K SCREW 3 13 77071-03 D/V/O SCREW 2 14 771001-01 C BACKUP RINK C 1 15 7711-01 O1 C BACKUP RINK C 1 16 771201-01 C BACKUP RINK C 1 16 771201-01 C BACKUP RINK C 1 16 771201-01 C BACKUP RINK C 1 17 771201-01 C BACKUP RINK C 1 17 771201-01 C BACKUP RINK C 1 1 17 771301-01 C C SNAP RINK C 1 1 10 771501-01 C BACKUP RINK C 1 1 1 1 1 1 1 1 1 1 1 1 1 1 1 1 1 1	8   50003 01	6	520002-01	-	RESERVOIR 1000	1	59	302502-01	M	PORT GAUGE ADAPTOR	1	1
9 707099 01 BP SPINNEW MASHER 10 710910 10 BP NUT 4 11 7128010 17 FAFR CHICK BALL 4 12 7132010 17 FAFR CHICK BALL 4 12 7132010 17 FAFR CHICK BALL 4 13 710913 01 DAVIO SCREW 2 14 7110010 10 C O-RING 1 15 7111010 10 C SACPURING 1 16 7112010 10 C SIRP PRION 1 17 7113010 10 C SIRP PRION 1 18 7114010 10 C SIRP PRION 1 19 7113010 10 C SIRP PRION 1 10 713010 10 CSIRP PRION 1 10 713010	9 707097-01 BP SPINNO MASHEN 1 10 770907-01 BP NUT 4 11 712801-01 17/78 CHECK BALL 4 12 713201-01 17/78 CHECK BALL 4 13 707013-01 DV/CO SCREW 2 14 711001-01 C C-SING 1 15 711101-01 C C-SING 1 15 711101-01 C C-SING 1 16 711201-01 C C-SING 1 17 71101-01 C C-SING 1 18 711401-01 C C-SING 1 19 711501-01 C C-SING 1 10 71501-01 D/O SISION RNI 1 10 711501-01 D/O SISION RNI 1 10 71501-01 D/O SISION RNI 1 1	7	710701-01	B/P	TAIL BASE	1	62	070263-01	-	HP1000S STICKER	1	
10   10001-01   RPP	10   2.0901-01   P/P		520003-01	U	SCREW	4						
11   173801-01   FAZR   CHICK BALL   4   12   173801-03   K   SCREW   3   13   107013-01   DAZO   SCREW   2   14   17100-10   C   GARCE   PRING   1   15   171101-01   C   SALCE   PRING   1   16   171201-01   C   SHACK   PRING   1   17   171301-01   C   SHACK   PRING   1   17   171301-01   C   SHACK   PRING   1   19   171301-01   C   SHACK   PRING   1   12   171201-01   C   SHACK   PRING   1   12   171201-01   C   SHACK   PRING   1   12   171201-01   C   SPRING   PRIN   1   12   171201-01   C   SPRING   PRIN   1   12   171201-01   C   SPRING   PRIN   1   1   1   1   1   1   1   1   1	11   7,12801-01   FA/RR   CHICK BALL   4   12   7,12801-03   K   SCRNW   3   13   30/013-01   DA/GO   SCRNW   2   14   7,1100-01   C   O-RING   1   15   11101-01   C   D-RING   1   1   15   11101-01   C   BACKUP BING   1   17   11101-01   C   SMAP BING   1   17   11101-01   C   SMAP BING   1   17   11101-01   C   O-RING   1   17   11101-01   C   O-RING   1   17   11101-01   C   O-RING   1   10   7,11201-01   C   D-RING   1   10   7,11201-01   C   D-RING   1   10   7,11201-01   C   D-RING   1   12   7,11201-01   C   D-RING   1   1   12   7,11201-01   E   SPRING RIN   1   1   1   1   1   1   1   1   1											
12   313201-03   K	12   13201-03   K					_						
13   70/013-01   D/IVO   SCREW   2	13   10/013-01   D/L/O   SCRW   2   1   1   1   1   1   1   1   1   1					_						
14   711001-01   C   D.RING   1	14   171001-01   C   C   C-RNG   1     15   711101-01   C   RACK-UP RING   1     16   771201-01   C   HP PSIGN   1     17   717301-01   C   SNAP BING   1     18   771401-01   C   C   SNAP BING   1     19   771501-01   C   C   SACK-UP RING   1     10   771501-01   C   C   RACK-UP RING   1     10   771501-01   C   LP PSIGN   1     11   771701-01   C   FROM PIN   1     12   771201-01   E   YOKE BASE   1     12   771201-01   E   SPRING PIN   1     12   771201-01   E   SPRING PIN   1     12   771201-01   D/O   YOKE PIN   1     12   771201-01   D/O   YOKE PIN   1     12   771201-01   D/O   YOKE PIN   1     12   771201-01   D/O   SETAINING RING   1     17   771201-01   D/O   STEIL BALL   2     18   19   19   19   19     18   19   19   19   19     19   19   19					_						
15	15						-					
16	16					_	-					
17   711301-01   C	17   711301-01   C						1					
18	18					-	1					
19	19					1	1					
20	00   711601-01   C					_	1					
1   171201-01   E	171201-01   E					_	1					
22   712201-01   E   SPRING PIN   1	22   712301-01   E   SPRINCE PIN   1   1   23   712301-01   D/O   VOKE   1   1   24   711701-01   D/O   PISTON PIN1   1   25   711801-01   D/O   VOKE PIN   1   26   711901-01   D/O   RETIANING RING   1   27   709004-01   O   HANDLE   1   28   20122-01   D/O   HANDLE GRIP   1   28   20122-01   D/O   HANDLE GRIP   1   29   707029-01   G/O   SIEEL BALL   2   2   30   713501-02   G   SPRING   2   31   713801-02   G   SPRING   2   32   713701-02   G   OUILE BALL SPRING   2   33   713801-02   G   COPPER WASHER   2   34   713901-02   GV   ALVE COVER SCREW   2   35   714901-02   H   SPRING END CAP   1   37   714701-01   H   LP, SPRING   1   37   714701-01   H   LP, SPRING   1   37   714701-01   H   CONE SCATI   4   707904-01   H   CONE SCATI   1   SCREW   1   4   707904-01   H   SCREW   1   4   707904-01   H   CONE SCATI   1   SCREW   1   4   707904-01   H   GAUGE COUPLER FEMALE   1   4   707904-01   H   GAUGE COUPLER FEMALE   1   5   707057-01   C   GAUGE COUPLER FEMALE   1   707057-01   C   GAUGE COUPLER FEMALE   1   707057-01   C   GAUGE COUPLER FEMALE   1   707057-01   C   707057-01   C   707057-01					_	1				(26)	(23) I.
23   712001-01 D/O   VOKE   1	33   712001-01   D/O   YOKE   1					_	1				A	
25	25					_	]					£7 0 - 25
26 711901-01 D/O RETAINING RING 1 27 708004-01 O HANDLE 1 28 201202-01 D/O HANDLE GRIP 1 29 0707029-01 G/O SIELB BALL 2 29 0707029-01 G/O SIELB BALL 2 30 0713501-02 G SPRING 2 31 713601-02 G SPRING 2 32 713701-02 G COUTLET BALL SPRING 2 33 713801-02 G COPPER WASHER 2 34 173901-02 GV ALVILE COVER SCREW 2 35 714001-02 H SPRING END CAP 1 36 714101-02 H SPRING END CAP 1 37 714201-01 H LP. SPRING 1 38 714401-02 H OVERLOAD COVER SCREW 1 40 714601-02 H CAP 2 41 377301-01 H CONE SEATI 1 42 377301-01 H CONE SEATI 1 43 377401-01 H CONE SEATI 1 44 707044-01 H OVERLOAD COVER SCREW 1 45 707067-01 O SCREW 1 46 70702-01 M GAUGE COUPLER FEMALE 1 47 714901-01 I BASE PLATE 1 48 715001-01 I SCREW 2 49 777110-01 M 3/8' NPT COUPLER TOKER 1 48 715001-01 I SCREW 2 50 70072-01 L GAUGE COUPLER FEMALE 1 51 30501-01 L GAUGE COUPLER FEMALE 1 52 070054-01 - OC SEALED IOP PLATE STICKER 1 53 300401-01 F/J MS SCKT SET SCREW 1	26	24	711701-01	D/O	PISTON PIN1		]					
27   708004-01   O	27   708004-01   O					_	]			/	$\langle \rangle$	<b>→</b>
28 201202-01 D/O HANDLE GRIP 1 29 707029-01 G/O SIELE BALL 2 30 713501-02 G SPRING 2 31 713601-02 G SPRING 2 32 713701-02 G OUTLET BALL SPRING 2 33 713801-02 G COPPER WASHER 2 34 713901-02 G COPPER WASHER 2 34 713901-02 H SIELE BALL 1 35 714001-02 H SPRING END CAP 1 36 714101-02 H SPRING END CAP 1 37 714201-01 H L.P. SPRING 1 38 714401-02 H OVERLOAD COVER SCREW 1 40 714601-02 H CONE SEAT1 41 377201-01 H CONE SEAT1 42 377301-01 H CONE SEAT1 43 377401-01 H LONG SEARATIOR SPRING1 1 44 707044-01 H OVERLOAD COVER SCREW 1 45 707067-01 O SCREW 1 46 707072-01 M GAUGE COUPLER REMALE 1 47 714901-01 I BASE PLATE 48 715001-01 I SCREW 2 49 771110-01 I SCREW 2 49 771110-01 I GAUGE COUPLER REMALE 1 50 707072-01 L GAUGE COUPLER MALE 1 50 707072-01 L GAUGE COUPLER MALE 1 51 302501-01 L GAUGE COUPLER MALE 1 52 070054-01 - OC SEALED TOP PLATE STICKER 1 53 300401-01 F/J MS SCKI SET SCREW 1	28 201202-01 D/O HANDLE GRIP 1 29 707029-01 G/Q STEEL BALL 2 30 713501-02 G SPRING 2 31 713601-02 G SPRING 2 32 713701-02 G OUTLET BALL SPRING 2 33 713801-02 G COPTER WASHER 2 34 713901-02 GV ALVILE COVER SCREW 2 35 714001-02 H STEEL BALL 1 36 714101-02 H SPRING FIND CAP 1 37 714201-01 H LP SPRING 1 38 714401-02 H OPERAD COVER SCREW 1 40 714601-02 H CAP 2 41 377201-01 H CONE 51 42 377301-01 H CONE 51 43 377401-01 H CONE 51 44 707044-01 H OVERLOAD COVER SCREW 1 45 707067-01 Q SCREW 1 46 707072-01 M GAUGE COUPLER FEMALE 1 47 71491-01 I BASE PLATE 1 48 715001-01 I SCREW 2 49 771110-01 M GAUGE COUPLER FEMALE 1 47 71491-01 I BASE PLATE 1 50 707072-01 L GAUGE 1 51 302501-01 L GAUGE 1 52 070054-01 - QC SEALED TOP PLATE STICKER 1 53 300401-01 F/J MS SCKT SET SCREW 1					1						
28 201202-01 D/O HANDLE GRIP 1 29 707029-01 G/O SIEEL BALL 2 30 713501-02 G SPRING 2 31 713601-02 G SPRING 2 32 713701-02 G O OUTLET BALL SPRING 2 33 713801-02 G COPPER WASHER 2 34 713901-02 GV ALVILE COVER SCREW 2 35 714001-02 H SPRING END CAP 1 36 714101-02 H SPRING END CAP 1 37 714201-01 H L.P. SPRING 1 38 714401-02 H OVERLOAD COVER SCREW 1 40 714601-02 H CAP 2 41 377201-01 H CONE SEATI CONE SEATI 1 42 377301-01 H CONE SEATI 1 42 377301-01 H CONE SEATI 1 43 377401-01 H LONG SEPARATOR SPRING 1 44 177401-01 H DOVERLOAD COVER SCREW 1 45 707067-01 O SCREW 1 46 707072-01 M GAUGE COUPLER REMALE 1 47 714901-01 I BASE PLATE 1 48 715001-01 I SCREW 2 49 777110-01 M SA/S NPT COUPLER TORPS 1 50 707072-01 L GAUGE COUPLER MALE 1 51 302501-01 L GAUGE MALE 1 51 302501-01 L GAUGE COUPLER MALE 1 51 302501-01 L GAUGE MALE 1 51 302501-01 L GAUGE COUPLER MALE 1 51 302501-01 L GAUGE MALE 1 51 302501-01 L GAUGE COUPLER MALE 1 51 302501-01 L GAUGE MALE 1 51 302501-01 L GAUGE COUPLER MALE 1 51 302501-01 L GAUGE MALE 1 51 302	28 201202-01 D/O HANDLE GRIP 1 29 70702-901 G/O STEEL BALL 2 30 713501-02 G SPRING 2 31 713601-02 G SPRING 2 32 713701-02 G OUTLET BALL SPRING 2 33 713801-02 G COPPER WASHER 2 34 713901-02 GV ALVILE COVER SCREW 2 35 714001-02 H SPRING END CAP 1 36 714101-02 H SPRING END CAP 1 37 714201-01 H L.P. SPRING 1 38 714401-02 H OVERLOAD COVER SCREW 1 40 714601-02 H CAP 2 41 377201-01 H CONE SEAT1 4 42 377301-01 H CONE SEAT1 4 42 377301-01 H CONE SEAT1 4 42 377301-01 H CONE SEAT1 4 43 377401-01 H DOYELOAD COVER SCREW 1 44 10704-01 H OVERLOAD COVER SCREW 1 45 707067-01 Q SCREW 1 46 707072-01 M GAUGE COUPLER FEMALE 1 47 714901-01 I BASE PLATE 1 48 715001-01 I SCREW 2 49 771110-01 M 3/8" NPT COUPLER 10KPS 1 50 707072-01 L GAUGE COUPLER MALE 1 51 302501-01 L GAUGE CIPPLATE STICKER 1 51 302501-01 L GAUGE 1 52 070054-01 - QC SEALED TOP PLATE STICKER 1 53 300401-01 F/J MS SCKI SET SCREW 1					_				27)		13 61
30 713501-02 G SPRING 2 31 713601-02 G SIEEL BALL 2 32 713701-02 G OUTLE BALL SPRING 2 33 713801-02 G COPPER WASHER 2 34 713901-02 GV ALVILE COVER SCREW 2 35 714001-02 H SIEEL BALL 1 36 714101-02 H SPRING END CAP 1 37 714201-01 H LP. SPRING 1 38 714401-02 H OVERLOAD COVER SCREW 1 40 714601-02 H CAP 2 39 714501-02 H OVERLOAD COVER SCREW 1 41 377201-01 H CONE SEATI 4 42 377301-01 H CONE SEATI 4 42 377301-01 H CONE SEATI 4 43 377401-01 H DOVERLOAD COVER SCREW 1 44 77714901-01 I BASE PLATE 1 45 707067-01 Q SCREW 1 46 707072-01 M GAUGE COUPLER FEMALE 1 47 714901-01 I SCREW 2 49 771110-01 M SA'B NPT COUPLER 10APSI 1 50 707072-01 L GAUGE COUPLER TEMALE 1 51 302501-01 L GAUGE COUPLER TEMALE 1 53 300401-01 F/J MS SCKT SET SCREW 1	30 713501-02 G SPRING 2 31 713601-02 G STEL BALL 2 32 713701-02 G OUTLET BALL SPRING 2 33 713801-02 G COPPER WASHER 2 34 713901-02 GV ALVIE COVER SCREW 2 35 714001-02 H SPRING END CAP 1 36 714101-02 H SPRING END CAP 1 37 714201-01 H L.P. SPRING 1 38 714401-02 H OVERLOAD COVER SCREW 1 40 714601-02 H CAP 2 39 714501-02 H OVERLOAD COVER SCREW 1 41 377201-01 H CONE STATI 42 377301-01 H CONE STATI 42 377301-01 H CONE STATI 43 377401-01 H DOVERLOAD COVER SCREW 1 44 777401-01 H SEREMALE 1 45 707067-01 Q SCREW 1 46 707072-01 M GAUGE COUPLER FEMALE 1 47 714901-01 I BASE PLATE 1 48 715001-01 I SCREW 2 49 7771110-01 M 3/8° NPIC COUPLER TOKEN 1 50 707072-01 L GAUGE COUPLER MALE 1 51 302501-01 L GAUGE COUPLER MALE 1 51 302501-01 L GAUGE COUPLER MALE 1 51 302501-01 L GAUGE COUPLER MALE 1 52 070054-01 - OC SEALED TOP PLATE STICKER 1 53 300401-01 F/J MS SCKI SET SCREW 1					_				٩//		
31   173601-02   G   STEEL BALL   2	31   713601-02   G   SITEL BALL   2					_	1				(20)	
32 713701-02 G OUILET BALL SPRING 2 33 713801-02 G COPPER WASHER 2 34 713901-02 GV ALVLE COVER SCREW 2 35 714001-02 H STEEL BALL 1 36 714101-02 H SPRING END CAP 1 37 714201-01 H LP, SPRING 1 38 714401-02 H OVERLOAD COVER SCREW 1 40 714601-02 H OVERLOAD COVER SCREW 1 40 714601-02 H CAP 2 41 377201-01 H CONE SEAT1 1 42 377301-01 H CONE SEAT1 1 43 377401-01 H OVERLOAD COVER SCREW 1 44 707044-01 H OVERLOAD COVER SCREW 1 45 707067-01 C SCREW 1 46 707072-01 I BASE PLATE 1 47 714901-01 I BASE PLATE 1 48 715001-01 I SCREW 2 49 771110-01 M 3/8" NPT COUPLER TOKPS 1 50 707072-01 L GAUGE COUPLER MALE 1 51 302501-01 L GAUGE COUPLER MALE 1 51 302501-01 L GAUGE COUPLER MALE 1 51 302501-01 L GAUGE COUPLER MALE 1 52 070054-01 - OC SEALED TOP PLATE STICKER 1 53 300401-01 F/J M/S SCKI SET SCREW 1	32 713701-02 G OUTLET BALL SPRING 2 33 713801-02 G COPPER WASHER 2 34 713901-02 GV ALVLE COVER SCREW 2 35 714001-02 H STEEL BALL 1 36 714101-02 H SPRING END CAP 1 37 714201-01 H LP. SPRING 1 38 714401-02 H OVERLOAD COVER SCREW 1 40 714601-02 H CAP 2 41 377201-01 H CONE SEAT1 2 42 377301-01 H CONE SEAT1 2 42 377301-01 H CONE SEAT1 4 43 377401-01 H OVERLOAD COVER SCREW 1 44 77714901-01 I BASE PLATE 1 45 707067-01 O SCREW 1 46 707072-01 M GAUGE COUPLER FEMALE 1 47 714901-01 I BASE PLATE 1 48 715001-01 I SCREW 2 49 7771110-01 M 3/8" NPT COUPLER HOME 1 50 707072-01 L GAUGE COUPLER MALE 1 51 302501-01 L GAUGE COUPLER MALE 1 51 302501-01 L GAUGE COUPLER MALE 1 51 302501-01 L GAUGE COUPLER MALE 1 52 070054-01 - OC SEALED TOP PLATE STICKER 1 53 300401-01 F/J MS SCKT SET SCREW 1					_	-			$\gamma$	(19)	49 49
33 713801-02 GV ALVIE COVER SCREW 2 34 713901-02 GV ALVIE COVER SCREW 2 35 714101-02 H STIEL BALL 1 36 714101-02 H SPRING END CAP 1 37 714201-01 H L.P. SPRING 1 38 714401-02 H O'RING 2 39 714501-02 H O'RING 2 40 714601-02 H CAP 2 41 377201-01 H CONE SEAT1 42 377301-01 H CONE SEAT1 44 777301-01 H O'VERLOAD COVER SCREW 1 45 707067-01 Q SCREW 1 46 707072-01 M GAUGE COUPLER FEMALE 1 47 714901-01 I BASE PLATE 1 48 715001-01 I SCREW 2 49 771110-01 M 3/8" NPT COUPLET 10KPS1 1 50 7070072-01 L GAUGE COUPLER MALE 1 51 302501-01 L GAUGE 1 52 070054-01 - Q C SEALED TOP PLATE STICKER 1 53 300401-01 F/J MS SCKT SET SCREW 1 53 300401-01 F/J MS SCKT SET SCREW 1 53 300401-01 F/J MS SCKT SET SCREW 1	33 713801-02 GV COPPER WASHER 2 34 713901-02 GV ALVILE COVER SCREW 2 35 714001-02 H STEEL BALL 1 36 714101-02 H SPRING END CAP 1 37 714201-01 H LP. SPRING 1 38 714401-02 H O-RING 2 39 714501-02 H OVERLOAD COVER SCREW 1 40 714601-02 H CAP 2 41 377201-01 H CONE SEAT1 42 2 377301-01 H CONE SEAT1 42 377301-01 H CONE SEAT1 44 707044-01 H OVERLOAD COVER SCREW 1 45 707067-01 Q SCREW 1 46 707072-01 M GAUGE COUPLER FEMALE 1 47 714901-01 I BASE PLATE 1 48 715001-01 I GAUGE COUPLER TEMALE 1 47 714901-01 I GAUGE COUPLER TEMALE 1 51 302501-01 L GAUGE COUPLER MALE 1 51 302501-01 L GAUGE COUPLER MALE 1 52 070054-01 - C SEALED TOP PLATE STICKER 1 53 300401-01 F/J M5 SCKI SET SCREW 1 53 300401-01 F/J M5 SCKI SET SCREW 1					_	-			(34)	18	\ \ \ \ \ \ \ \ \ \ \ \ \ \ \ \ \ \ \
34 713901-02 GV ALVLE COVER SCREW 2 35 714001-02 H SIEEL BALL 1 36 714101-02 H SPRING END CAP 1 37 714201-01 H L.P. SPRING 1 38 714401-02 H OVERLOAD COVER SCREW 1 40 714601-02 H CAP 2 41 377301-01 H CONE SEAT1 42 377301-01 H CONE SEAT1 42 377301-01 H OVERLOAD COVER SCREW 1 44 707044-01 H OVERLOAD COVER SCREW 1 45 707067-01 Q SCREW 1 46 707072-01 M GAUGE COUPLER FEMALE 1 47 714901-01 I BASE PLATE 1 48 715001-01 I SCREW 2 49 771110-01 M 3/8" NPT COUPLER 10KPSI 1 50 707072-01 L GAUGE COUPLER NALE 1 51 302501-01 L GAUGE COUPLER NALE 1 51 302501-01 L GAUGE COUPLER NALE 1 52 070054-01 - QC SEALED TOP PLATE STICKER 1 53 300401-01 F/J M5 SCKT SET SCREW 1	34 713901-02 GV ALVIE COVER SCREW 2 35 714001-02 H STEEL BALL 1 36 714101-02 H SPRING END CAP 1 37 714201-01 H L.P. SPRING 1 38 714401-02 H O-RING 2 39 714501-02 H OVERLOAD COVER SCREW 1 40 714601-02 H CAP 2 41 377201-01 H CONE SEAT1 42 377301-01 H CONE SEAT1 42 377301-01 H CONE SEAT1 44 70704-01 H OVERLOAD COVER SCREW 1 45 707067-01 O SCREW 1 46 707072-01 M GAUGE COUPLER FEMALE 1 47 714901-01 I BASE PLATE 1 48 715001-01 I SASE PLATE 1 49 771110-01 M 3/8" NPT COUPLER 10KPS1 1 50 707072-01 L GAUGE 1 51 302501-01 L GAUGE 1 52 070054-01 - OC SEALED 10P PLATE STICKER 1 53 300401-01 F/J M5 SCKT SET SCREW 1					_	1			(33)		
35 714001-02 H STEEL BALL 1 36 717401-02 H SPRING END CAP 1 37 714201-01 H L.P. SPRING 1 38 714401-02 H O-RING 2 39 714501-02 H OVERLOAD COVER SCREW 1 40 714601-02 H CAP 2 41 377201-01 H CONE SEAT1 42 377301-01 H CONE SEAT1 43 377401-01 H LONG SEPARATOR SPRING1 44 707044-01 H OVERLOAD COVER SCREW 1 45 707067-01 O SCREW 1 46 707072-01 M GAUGE COUPLER FEMALE 1 47 714901-01 I BASE PLATE 1 48 715001-01 I SCREW 2 49 771110-01 M 3/8* NPT COUPLER TOKPSI 1 50 707072-01 L GAUGE COUPLER MALE 1 51 302501-01 L GAUGE COUPLER MALE 1 51 302501-01 L GAUGE COUPLER STICKER 1 52 070054-01 - OC SEALED TOP PLATE STICKER 1 53 300401-01 F/J M5 SCKT SET SCREW 1	35 714001-02 H STEEL BALL 1 36 714101-02 H SPRING END CAP 1 37 714201-01 H LP. SPRING 1 38 714401-02 H O-RING 2 39 714501-02 H OVERLOAD COVER SCREW 1 40 714601-02 H CAP 2 41 377201-01 H CONE SAT1 42 377301-01 H CONE SEAT1 43 377401-01 H LONG SEPARATOR SPRING1 44 707044-01 H OVERLOAD COVER SCREW 1 45 707067-01 O SCREW 1 46 707072-01 M GAUGE COUPLER FEMALE 1 47 714901-01 I BASE PLATE 1 48 715001-01 I SCREW 2 49 771110-01 M 3/8* NPT COUPLER TOKPSI 1 50 707072-01 L GAUGE 01 51 302501-01 L GAUGE 1 51 302501-01 L GAUGE 01 52 070054-01 - QC SEALED TOP PLATE STICKER 1 53 300401-01 F/J MS SCKI SET SCREW 1					_	1				<u> </u>	
36 714101-02 H SPRING END CAP 1 37 714201-01 H LP, SPRING 1 38 714401-02 H O-RING 2 39 714501-02 H OVERLOAD COVER SCREW 1 40 714601-02 H CAP 2 41 377201-01 H CONE SEAT1 42 377301-01 H CONE 1 43 377401-01 H LONG SEPARATOR SPRING 1 44 707044-01 H OVERLOAD COVER SCREW 1 45 707067-01 Q SCREW 1 46 707072-01 M GAUGE COUPLER FEMALE 1 47 714901-01 I BASE PLATE 1 48 715001-01 I SCREW 2 49 771110-01 M 3/8" NPT COUPLER 10kPS1 1 50 707072-01 L GAUGE 1 51 302501-01 L GAUGE COUPLER MALE 1 51 302501-01 L GAUGE 1 52 070054-01 - QC SEALED TOP PLATE STICKER 1 53 300401-01 F/J M5 SCKT SET SCREW 1	36 714101-02 H SPRING END CAP 1 37 714201-01 H LP. SPRING 1 38 714401-02 H O-RING 2 39 714501-02 H OVERLOAD COVER SCREW 1 40 714601-02 H CAP 2 41 377201-01 H CONE SEAT1 42 377301-01 H CONE 51 43 377401-01 H LONG SEPARATOR SPRING1 44 707044-01 H OVERLOAD COVER SCREW 1 45 707067-01 Q SCREW 1 46 707072-01 M GAUGE COUPLER FEMALE 1 47 714901-01 I BASE PLATE 1 48 715001-01 I SCREW 2 49 771110-01 M 3/8' NPI COUPLER 10kPSI 1 50 707072-01 L GAUGE COUPLER MALE 1 51 302501-01 L GAUGE COUPLER MALE 1 52 070054-01 - QC SEALED TOP PLATE STICKER 1 53 300401-01 F/J M5 SCKT SET SCREW 1					_	1			(32) \ \	(16)	
37 714201-01 H L.P. SPRING 1 38 714401-02 H O-RING 2 39 714501-02 H OVERLOAD COVER SCREW 1 40 714601-02 H CAP 2 41 377201-01 H CONE SEAT1 42 377301-01 H CONE 1 43 377401-01 H LONG SEPARATOR SPRING1 44 707044-01 H OVERLOAD COVER SCREW 1 45 707067-01 Q SCREW 1 46 707072-01 M GAUGE COUPLER FEMALE 1 47 714901-01 I BASE PLATE 1 48 715001-01 I SCREW 2 49 771110-01 M 3/8' NPT COUPLER 10kPSI 1 50 707072-01 L GAUGE COUPLER RMALE 1 51 302501-01 L GAUGE CUPLER FEMALE 1 52 070054-01 - QC SEALED TOP PLATE STICKER 1 53 300401-01 F/J M5 SCKT SET SCREW 1	37 714201-01 H LP. SPRING 1 38 714401-02 H O-RING 2 39 714501-02 H OVERLOAD COVER SCREW 1 40 714601-02 H CAP 2 41 377201-01 H CONE 5EAT1 42 377301-01 H CONE 1 43 377401-01 H LONG SEPARATOR SPRING1 1 44 707044-01 H OVERLOAD COVER SCREW 1 45 707067-01 Q SCREW 1 46 707072-01 M GAUGE COUPLER FEMALE 1 47 714901-01 I BASE PLATE 1 48 715001-01 I SCREW 2 49 771110-01 M 3/8' NPT COUPLER 10kPSI 1 50 707072-01 L GAUGE 1 51 302501-01 L GAUGE 1 52 070054-01 - QC SEALED TOP PLATE STICKER 1 53 300401-01 F/J M5 SCKT SET SCREW 1 53 300401-01 F/J M5 SCKT SET SCREW 1					_	1			(31) \\	<b>_</b> (15).	
40 714601-02 H CAP 2 41 377201-01 H CONE SEAT1 42 377301-01 H CONE SEAT1 43 377401-01 H LONG SEPARATOR SPRING1 44 707044-01 H OVERLOAD COVER SCREW 1 45 707067-01 Q SCREW 1 46 707072-01 M GAUGE COUPLER FEMALE 1 47 714901-01 I BASE PLATE 1 48 715001-01 I SCREW 2 49 771110-01 M 3/8" NPT COUPLER 10kPSI 1 50 707072-01 L GAUGE COUPLER MALE 1 51 302501-01 L GAUGE COUPLER MALE 1 52 070054-01 - QC SEALED TOP PLATE STICKER 1 53 300401-01 F/J M5 SCKT SET SCREW 1	40 714601-02 H CAP 2 41 377201-01 H CONE SEAT1 42 377301-01 H CONE 1 43 377401-01 H LONG SEPARATOR SPRING1 44 707044-01 H OVERLOAD COVER SCREW 1 45 707067-01 Q SCREW 1 46 707072-01 M GAUGE COUPLER FEMALE 1 47 714901-01 I BASE PLATE 1 48 715001-01 I SCREW 2 49 771110-01 M 3/8" NPT COUPLER 10kPSI 1 50 707072-01 L GAUGE 1 51 302501-01 L GAUGE 1 52 070054-01 - QC SEALED TOP PLATE STICKER 1 53 300401-01 F/J M5 SCKT SET SCREW 1						1				(14)	45
40 714601-02 H CAP 2 41 377201-01 H CONE SEAT1 42 377301-01 H CONE SEAT1 43 377401-01 H LONG SEPARATOR SPRING1 44 707044-01 H OVERLOAD COVER SCREW 1 45 707067-01 Q SCREW 1 46 707072-01 M GAUGE COUPLER FEMALE 1 47 714901-01 I BASE PLATE 1 48 715001-01 I SCREW 2 49 771110-01 M 3/8* NPT COUPLER 10kPSI 1 50 707072-01 L GAUGE COUPLER MALE 1 51 302501-01 L GAUGE COUPLER MALE 1 52 070054-01 - QC SEALED TOP PLATE STICKER 1 53 300401-01 F/J M5 SCKT SET SCREW 1	40 714601-02 H CAP 2 41 377201-01 H CONE SEAT1 42 377301-01 H CONE 1 43 377401-01 H LONG SEPARATOR SPRING1 44 707044-01 H OVERLOAD COVER SCREW 1 45 707067-01 Q SCREW 1 46 707072-01 M GAUGE COUPLER FEMALE 1 47 714901-01 I BASE PLATE 1 48 715001-01 I SCREW 2 49 771110-01 M 3/8" NPT COUPLER 10kPSI 1 50 707072-01 L GAUGE 1 51 302501-01 L GAUGE 1 52 070054-01 - QC SEALED TOP PLATE STICKER 1 53 300401-01 F/J M5 SCKT SET SCREW 1	38	714401-02	Н	O-RING	2	1			30 \ \ \ \ \ \ \ \ \ \ \ \ \ \ \ \ \ \ \	₹ ~	4
40 714601-02 H CAP 2 41 377201-01 H CONE SEAT1 42 377301-01 H CONE 1 43 377401-01 H LONG SEPARATOR SPRING1 44 707044-01 H OVERLOAD COVER SCREW 1 45 707067-01 Q SCREW 1 46 707072-01 M GAUGE COUPLER FEMALE 1 47 714901-01 I BASE PLATE 1 48 715001-01 I SCREW 2 49 771110-01 M 3/8' NPT COUPLER 10KPSI 1 50 707072-01 L GAUGE COUPLER MALE 1 51 302501-01 L GAUGE COUPLER MALE 1 51 302501-01 L GAUGE TOP PLATE STICKER 1 52 070054-01 - QC SEALED TOP PLATE STICKER 1 53 300401-01 F/J M5 SCKT SET SCREW 1	40 714601-02 H CAP 2 41 377201-01 H CONE SEATI 42 377301-01 H CONE 1 43 377401-01 H LONG SEPARATOR SPRING1 44 707044-01 H OVERLOAD COVER SCREW 1 45 707067-01 Q SCREW 1 46 707072-01 M GAUGE COUPLER FEMALE 1 47 714901-01 I BASE PLATE 1 48 715001-01 I SCREW 2 49 777110-01 M 3/8" NPT COUPLER 10kPSI 1 50 707072-01 L GAUGE CUPLER MALE 1 51 302501-01 L GAUGE COUPLER MALE 1 52 070054-01 - QC SEALED TOP PLATE STICKER 1 53 300401-01 F/J M5 SCKT SET SCREW 1	39	714501-02	Н	OVERLOAD COVER SCREW	1	1			29	1	
42 377301-01 H CONE 1 43 377401-01 H LONG SEPARATOR SPRING1 44 707044-01 H OVERLOAD COVER SCREW 1 45 707067-01 Q SCREW 1 46 707072-01 M GAUGE COUPLER FEMALE 1 47 714901-01 I BASE PLATE 1 48 715001-01 I SCREW 2 49 771110-01 M 3/8* NPT COUPLER 10kPSI 1 50 707072-01 L GAUGE COUPLER MALE 1 51 302501-01 L GAUGE CUPLER MALE 1 52 070054-01 - QC SEALED TOP PLATE STICKER 1 53 300401-01 F/J M5 SCKT SET SCREW 1	42 377301-01 H CONE 1 43 377401-01 H LONG SEPARATOR SPRING1 44 707044-01 H OVERLOAD COVER SCREW 1 45 707067-01 Q SCREW 1 46 707072-01 M GAUGE COUPLER FEMALE 1 47 714901-01 I BASE PLATE 1 48 715001-01 I SCREW 2 49 771110-01 M 3/8* NPT COUPLER 10kPSI 1 50 707072-01 L GAUGE COUPLER MALE 1 51 302501-01 L GAUGE CUPLER 10kPSI 1 52 070054-01 - QC SEALED TOP PLATE STICKER 1 53 300401-01 F/J M5 SCKT SET SCREW 1 53 300401-01 F/J M5 SCKT SET SCREW 1	40	714601-02	Н	CAP	2	]					(11)
43 377401-01 H LONG SEPARATOR SPRING1 44 707044-01 H OVERLOAD COVER SCREW 1 45 707067-01 Q SCREW 1 46 707072-01 M GAUGE COUPLER FEMALE 1 47 714901-01 I BASE PLATE 1 48 715001-01 I SCREW 2 49 771110-01 M 3/8" NPT COUPLER 10kPSI 1 50 707072-01 L GAUGE COUPLER MALE 1 51 302501-01 L GAUGE COUPLER MALE 1 52 070054-01 - QC SEALED TOP PLATE STICKER 1 53 300401-01 F/J M5 SCKT SET SCREW 1	43 377401-01 H LONG SEPARATOR SPRING1 44 707044-01 H OVERLOAD COVER SCREW 1 45 707067-01 Q SCREW 1 46 707072-01 M GAUGE COUPLER FEMALE 1 47 714901-01 I BASE PLATE 1 48 715001-01 I SCREW 2 49 771110-01 M 3/8" NPT COUPLER 10kPSI 1 50 707072-01 L GAUGE COUPLER MALE 1 51 302501-01 L GAUGE COUPLER MALE 1 52 070054-01 - QC SEALED TOP PLATE STICKER 1 53 300401-01 F/J M5 SCKT SET SCREW 1	41	377201-01	Н	CONE SEAT1							4
43	44 707044-01 H OVERLOAD COVER SCREW 1 45 707067-01 Q SCREW 1 46 707072-01 M GAUGE COUPLER FEMALE 1 47 714901-01 I BASE PLATE 1 48 715001-01 I SCREW 2 49 771110-01 M 3/8' NPT COUPLER 10kPSI 1 50 707072-01 L GAUGE COUPLER MALE 1 51 302501-01 L GAUGE 1 52 070054-01 - QC SEALED TOP PLATE STICKER 1 53 300401-01 F/J M5 SCKT SET SCREW 1					1						° 0
45 707067-01 Q SCREW 1 46 707072-01 M GAUGE COUPLER FEMALE 1 47 714901-01 I BASE PLATE 1 48 715001-01 I SCREW 2 49 771110-01 M 3/8* NPT COUPLER 10kPSi 1 50 707072-01 L GAUGE COUPLER MALE 1 51 302501-01 L GAUGE I GAUGE 1 52 070054-01 - QC SEALED TOP PLATE STICKER 1 53 300401-01 F/J M5 SCKT SET SCREW 1	45 707067-01 Q SCREW 1 46 707072-01 M GAUGE COUPLER FEMALE 1 47 714901-01 I BASE PLATE 1 48 715001-01 I SCREW 2 49 771110-01 M 3/8" NPT COUPLER 10kPSI 1 50 707072-01 L GAUGE 1 51 302501-01 L GAUGE 1 52 070054-01 - QC SEALED TOP PLATE STICKER 1 53 300401-01 F/J M5 SCKT SET SCREW 1											
46 707072-01 M GAUGE COUPLER FEMALE 1 47 714901-01 I BASE PLATE 1 48 715001-01 I SCREW 2 49 771110-01 M 3/8* NPT COUPLER 10kPSI 1 50 707072-01 L GAUGE COUPLER MALE 1 51 302501-01 L GAUGE CUPLER MALE 1 52 070054-01 - QC SEALED TOP PLATE STICKER 1 53 300401-01 F/J M5 SCKT SET SCREW 1	46 707072-01 M GAUGE COUPLER FEMALE 1 47 714901-01 I BASE PLATE 1 48 715001-01 I SCREW 2 49 7711110-01 M 3/8' NPT COUPLER 10kPSI 1 50 707072-01 L GAUGE COUPLER MALE 1 51 302501-01 L GAUGE COUPLER MALE 1 52 070054-01 - QC SEALED TOP PLATE STICKER 1 53 300401-01 F/J M5 SCKT SET SCREW 1					_					_	
46 707072-01 M GAUGE COUPLER FEMALE 1 47 714901-01 I BASE PLATE 1 48 715001-01 I SCREW 2 49 771110-01 M 3/8' NPT COUPLER 10KPSI 1 50 707072-01 L GAUGE COUPLER MALE 1 51 302501-01 L GAUGE I G	46 70/072-01 M GAUGE COUPLER FEMALE 1 47 714901-01 I BASE PLATE 1 48 715001-01 I SCREW 2 49 771110-01 M 3/8" NPT COUPLER 10kPSI 1 50 707072-01 L GAUGE COUPLER MALE 1 51 302501-01 L GAUGE 1 52 070054-01 - QC SEALED TOP PLATE STICKER 1 53 300401-01 F/J M5 SCKT SET SCREW 1						4	6			\	
48 715001-01 I SCREW 2 49 771110-01 M 3/8" NPT COUPLER 10kPSI 1 50 707072-01 L GAUGE COUPLER MALE 1 51 302501-01 L GAUGE I GAU	48 715001-01 I SCREW 2 49 771110-01 M 3/8" NPT COUPLER 10kPSI 1 50 707072-01 L GAUGE COUPLER MALE 1 51 302501-01 L GAUGE I GAU					_	1	_/		V/// <b>)</b>	» ()	
49   771110-01   M   3/8' NPT COUPLER 10KPSi   1   50   707072-01   L   GAUGE COUPLER MALE   1   51   302501-01   L   GAUGE   1   52   070054-01   -   QC SEALED TOP PLATE STICKER   1   53   300401-01   F/J   M5 SCKT SET SCREW   1	49   771110-01   M   3/8" NPT COUPLER 10kPSI   1   50   707072-01   L   GAUGE COUPLER MALE   1   51   302501-01   L   GAUGE   1   52   070054-01   -   QC SEALED TOP PLATE STICKER   1   53   300401-01   F/J   M5 SCKT SET SCREW   1					_	+		Χ.		_	
50   707072-01   L   GAUGE COUPLER MALE   1	50   707072-01   L   GAUGE COUPLER MALE   1					_	1	4			2	(54)
51         302501-01         L         GAUGE         1           52         070054-01         -         OC SEALED TOP PLATE STICKER         1           53         300401-01         F/J         M5 SCKT SET SCREW         1	51         302501-01         L         GAUGE         1           52         070054-01         -         QC SEALED TOP PLATE STICKER         1           53         300401-01         F/J         M5 SCKT SET SCREW         1					_	1		\ /	' / /	_	<b>3</b>
52         070054-01         -         OC SEALED TOP PLATE STICKER         1           53         300401-01         F/J         M5 SCKT SET SCREW         1    (48)  (48)  (47)	52         070054-01         -         QC SEALED TOP PLATE STICKER         1           53         300401-01         F/J         M5 SCKT SET SCREW         1					_	1		V /	/ /		n⊈ T
53 300401-01 F/J M5 SCKT SET SCREW 1 48 49	53 300401-01 F/J M5 SCKT SET SCREW 1 48 49 47					_	1	$\widetilde{R}$	" /			۴ ۱
48 48 47	48 49 47					_	1	B// .				4 4 4
// // _ 100 ) // - 2		52	070054-01	-	QC SEALED TOP PLATE STICKER	1				4		48 48 49



# HP350D HYDRAULIC TWIN PORT SEALED HAND PUMP

ITEM	PART No.	DESCRIPTION	KIT QUANTITY	PUMP QUANTITY
01 02	720101-01 710601-01 715100-01	PUMP HOUSING RESERVOIR		01 01
03	/15100-01	SERVICE KIT A: - RESERVOIR BLADDER	01	01
03		- OIL FILTER	01	01
05		- O-RING	01	01
06		- REFILLING PLUG	01	01
00	725200-01	SERVICE KIT B:		"
07		- SCREW	04	04
08		- TAIL BASE	01	01
09		- SPRING WASHER	04	04
10		- NUT	04	04
	715300-01	SERVICE KIT C:	0.4	0.4
11 12		- O-RING - BACK-UP RING	01 01	01 01
13		- H.P. PISTON	01	01
14		- SNAP RING	01	01
15		- O-RING	01	01
16		- BACK-UP RING	01	01
17		- L.P. PISTON	01	01
	715400-01	SERVICE KIT D:		
18		- HANDLE	01	01
19		- YOKE	01	01
20		- PISTON PIN	01	01
21		- YOKE PIN	01	01
22		- RETAINING RING	01 01	01
23 24		- HANDLE GRIP - SCREW	01	01 01
24	715500-01	SERVICE KIT E:	01	01
25	713300-01	- YOKE BASE	01	01
26		- SPRING PIN	01	01
20	715600-01	SERVICE KIT F:		
27		- RELEASE VALVE	01	01
		SCREW	0.4	0.4
28		- WASHER - SFAI	01 01	01 01
29 30		- RELEASE KNOB	01	01
31		- SCREW	01	01
32		- COUPLERS	01	01
33		- CHECK BALL	01	01
	715700-01	SERVICE KIT G:		
34		- SPRING	02	02
35		- STEEL BALL	02	02
36		- OUTLET BALL	02	02
		SPRING	00	00
37		- COPPER WASHER	02	02
38 39		- VALVE COVER SCREW - STEEL BALL	02 02	02 02
39	=-=======		02	02
40	715800-01	SERVICE KIT H:	0.4	0.4
40 41		- STEEL BALL - SPRING END CAP	01 01	01 01
41		- SPRING END CAP - L.P. SPRING	01	01
42		- C.P. SPRING - O-RING	02	02
44		- OVERLOAD COVER	01	01
		SCREW		
45		- CAP	02	02
46		- OVERLOAD COVER	01	01
		SCREW		
47		- CONE SEAT	01	01
48 49		- CONE - LONG SEPARATOR	01 01	01 01
49		- LONG SEPARATOR SPRING	UI	UI

ITEM	PART No.	DESCRIPTION	KIT QUANTITY	PUMP QUANTITY
	715900-01	SERVICE KIT I:		
50	710700 01	- BASE PLATE	01	01
51		- SCRFW	02	02
	726000-01	SERVICE KIT J:		
52		- VALVE SCREW	01	02
53		- BACK-UP RING	01	02
54		- O-RING	01	02
30		- RELEASE KNOB	01	02
31		- SCREW	01	02
32		- COUPLERS	01	02
	716100-01	SERVICE KIT K:		
55		- SCREW	04	04
33		- CHECK BALL	04	04
	716200-01	SERVICE KIT L:		
56		- GAUGE COUPLER	01	02
		MALE		
57		- GAUGE	01	02
	716300-01	SERVICE KIT M:		
58		- GAUGE COUPLER	01	02
		FEMALE		
59		- COUPLER	01	02
60		- PORT GAUGE	01	02
		ADAPTOR		





# HP550D HYDRAULIC TWIN-PORT SEALED HAND PUMP

ITEM NO.	SUP PART NO	KIT	PART NO	DESCRIPTION	QTY.	
1 2	F0366	-	707001-01 708002-01	PUMP HOUSING RESERVOIR1	1	
3	D0853 GA050	C	711001-01	O-RING	1	
<u>4</u> 5	G0108 E0164	Č	711101-01 711201-01	BACK-UP RING H.P. PISTON	1	
6	10035	C	711301-01	SNAP RING	1	
- 7 - 8	GA127 G0126	Ç	711401-01 711501-01	O-RING BACK-UP RING	1	
9	E0165	C	711601-01	L.P. PISTON	1	
10 11	C0617Z B1177	E	712201-01 712301-01	YOKE BASE SPRING PIN	1	
12	H0053Z	F	l7129∩1₌∩1	RELEASE VALVE SCREW WASHER	1	
13 14	J0156 G0105	F	712601-01 712501-01	WASHER SEAL	1	
15	E1604	F/J	713001-01	RELEASE KNOB	3	
16 17	H0050 H0052Z	F/J F/J	300401-01 712701-01	M5 SCKT SET SCREW COUPLERS	3	
18	K0001	F/K/R	712801-01	CHECK BALL	5	
19 20	J0045 K0003	G	713501-02 713601-02	SPRING STEEL BALL	2	
21	J0001	Ğ	713701-02	OUTLET BALL SPRING	2	
21 22 23 24	J0002 H0006Z	G	713801-02	COPPER WASHER	2	
24	K0002	G/Q	713901-02 707029-01	VALVLE COVER SCREW STEEL BALL	2	
25	K0011 E0006	H	714001-02 714101-02	STEEL BALL SPRING END CAP	1	
26 27	J0140	Н	714201-01	L.P. SPRING	1	
28 29	G0009 H0007Z	H	714401-02 714501-02	O-RING OVERLOAD COVER SCREW	<u>2</u> 1	
30	G0010	Н	714601-02	CAP	2	
31	E1749 E1748	H	377201-01 377301-01	CONE SEAT CONE	1	
32	J0389	Н	377401-01	I ONIC SEDABATOR SPRING	1	
34 35	H0340Z C0687A	H	707044-01 714901-01	OVERLOAD COVER SCREW BASE PLATE SCREW VALVE SCREW BACK-UP RING	1	
1 36	H0189	i.	715001-01	SCREW	2	
37 38	E1721Z G0270	J	720401-01 720501-01	BACK-UP RING	2	$\bigcirc$
39	G0086	J	/20601-01	U-RING	2 4	(53) (56) (55)
40	H0003Z H0215Z	Q	713201-03 707067-01	SCREW SCREW	1	
42	CP212 M0031-	L	707072-01	GAUGE COUPLER MALE	2	(57)
43	EG E174S	L	302501-01	GAUGE	2	0 $(43)$
44 45	E174S	M	302502-01 707072-01	PORT GAUGE ADAPTOR	2	
46	CP211 CP331	M	771110-01	GAUGE COUPLER FEMALE 3/8" NPT COUPLER 10kPSI	2	98 64500
47	G0564 M0018	A/N	708001-01 710201-01	RESERVOIR BLADDER OIL FILTER	1	
49	G0102	A/N	707003-01	O-RING	1	(52) (51) (15) (5) (7) (10)
50 51	E0772 D0854	A/N O	710501-01 708004-01	REFILLING PLUG HANDLE	1	(37)
52	G0664	D/O	201202-01	HANDLE GRIP	1	
53 54	C0686 E0389Z	D/O	712001-01 711701-01	YOKE PISTON PIN	1	23 (23) (57) (45) (44) (46) (47) (47) (48) (48) (49) (49) (49) (49) (49) (49) (49) (49
55	E0005Z	D/O	711801-01	YOKE PIN	1	$\begin{pmatrix} 1 & 1 & 1 \\ 1 & 1 & 1 \end{pmatrix}$
56 57	I0001Z	D/O	711901-01	RETAINING RING	1	$(22) \qquad (32) \qquad (33) \qquad (34) \qquad (34) \qquad (35) \qquad (36) \qquad $
58	H0048Z H0338Z	Р	707013-01	SCREW SCREW	4	$\sim (21)$
59	F0335		710701-01	TAIL BASE SPRING WASHER	1	20 20 21 19 19 40 38 37 (15)
60	J0036 H0325		707009-01 710901-01	NUT	4	(30)(34)
						(24) $(24)$ $(24)$ $(27)$ $(28)$
						14 (27) 33
						$\begin{array}{c ccccccccccccccccccccccccccccccccccc$
						- (48)(49)(18)(12)(10)(10)(10)(11)(11)(12)(11)(12)(12)(13)(14)(12)(14)(14)(12)(14)(14)(14)(14)(14)(14)(14)(14)(14)(14
				(	2)	(15)
					$\prec$	36 36 35
				(59)		
				1/<		
			/			
		/.				
	_	<b>∞</b> 00	of All			
	3,00	<i>[</i> ]	1			
	$\prec \prec \perp$	لمركب				
(6	51)(60)(58	)(61)(6	0 (58 (60 (	08)		
	(61)(	60)(58	3) (61)	<i>¥//</i>		
		74				
	`	//	//			
		100				



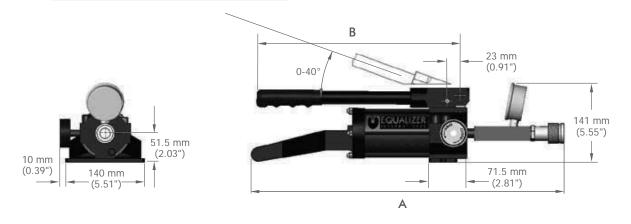
# HP1000D HYDRAULIC TWIN-PORT SEALED HAND PUMP

	T								1	٦
ITEM NO.	PART NO 520001-01	KIT	DESCRIPTION DESCRIPTION	QIY.	ITEM NO.	PART NO 720601-01	KIT	DESCRIPTION O-RING	QTY.	-
2	710501-01	A/N	RESERVOIR BLADDER 1000 REFILLING PLUG	1	56 57	302502-01	M	PORT GAUGE ADAPTOR	2	-
3	520002-01	A/N	RESERVOIR 1000	1	59	713001-01	F/J	RELEASE KNOB	3	-
4	710701-01	B/P	TAIL BASE	1	60	300401-01	F/J	M5 SCKT SET SCREW	3	-
5	520003-01	U	SCREW	4	61	712901-01	F	RELEASE VALVE SCREW	1	1
6	707009-01	B/P	SPRING WASHER	4	62	712701-01	F/J	COUPLERS	3	-
7	710901-01	B/P	NUT	4	63	712601-01	F	WASHER	1	1
8	070264-01		HP1000D STICKER	1	64	712501-01	F	SEAL	1	1
9	707001-01		PUMP HOUSING	1	65	201202-01	D/O	HANDLE GRIP	1	
10	710201-01	A/N	OIL FILTER	1				-	_	J
11	707003-01	A/N	O-RING	1						
12	712801-01	F/K/R	CHECK BALL	4						
13	713201-03	K	SCREW	4						
14	707013-01	D/K/O	SCREW	1						
15	711001-01	С	O-RING	1						
16	711101-01	С	BACK-UP RING	1						
17	711201-01	С	H.P. PISTON	1						
18	711301-01	С	SNAP RING1							
19	711401-01	С	O-RING	1						
20	711501-01	С	BACK-UP RING	1						
21	711601-01	С	L.P. PISTON	1						
22	712201-01	E	YOKE BASE	1						
23	712301-01	E	SPRING PIN	1						
24	712001-01	D/O	YOKE	1						
25	711701-01	D/O	PISTON PIN1	-						
26	711801-01	D/O	YOKE PIN	1						
27	711901-01 708004-01	D/O O	RETAINING RING HANDLE	1						
28	708004-01	G/Q	STEEL BALL	2						
30	713501-02	G/Q G	SPRING	2						
31	713601-02	G	STEEL BALL	2				(27)(26)(24)		
32	713701-02	G	OUTLET BALL SPRING	2						
33	713801-02	G	COPPER WASHER	2				(25)-02	2	
34	713901-02	G	VALVLE COVER SCREW	2					2	
35	714001-02	Н	STEEL BALL	1				5\/2	- 1	
36	714101-02	Н	SPRING END CAP	1				//	, ,	
37	714201-01	Н	L.P. SPRING	1				// - H		
38	714401-02	Н	O-RING	2				/ / 🕺 🖼	<b>2</b> 2)	<b>H (51)</b>
39	714501-02	Н	OVERLOAD COVER SCREW	1				®√/ <b>⅓</b> ₽	21)	
40	714601-02	Н	CAP	2					20)	
41	377201-01	Н	CONE SEAT	1					<u>19</u>	
42	377301-01	Н	CONE	1				69//9	18	
43	377401-01	Н	LONG SEPARATOR SPRING	1					<del>1</del> 3	
44	707044-01	Н	OVERLOAD COVER SCREW	1					15) (2	45(60(23)
45	707067-01	0	SCREW	1					$\searrow$	
46	707072-01	M	GAUGE COUPLER FEMALE	2				<b>4</b> (54)(2)(55) / <b>6</b> /	1 N	(42)
48	714901-01 715001-01	<u> </u>	BASE PLATE SCREW	2						
49	771110-01	M	3/8" NPT COUPLER 10kPSI	2				<b>9</b>	42	
50	707072-01	L	GAUGE COUPLER MALE	2				(1)	/	200
51	302501-01	L	GAUGE	2				13 -	' al	(55)(54)(59)
52	070054-01	-	QC SEALED TOP PLATE STICKER	2					(12)	
54	720401-01	J	VALVE SCREW	2						
55	720501-01	J	BACK-UP RING	2					S	_ (12)(13)(43)(2)(6)(6)(6)
										1)
								/	<del>-48</del>	
								/ .     /		
						3	/ /	///		
						٦ /	/ <	√ X		
						$\rho X$				
					BI	// '	/	/		
					// //					
					///	( ).		D		
					( DEN	$\mathcal{A}$	/	1		
			//				/	P		
							/			
							/			
								Ĵ		
								<i>j</i>		
			A STATE OF THE STA					<i>P</i>		
			85 85 85 8 S							
					5					
					5					
					-5					

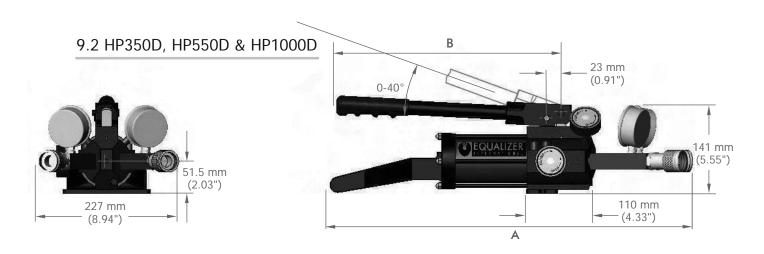


# 9. WEIGHTS AND DIMENSIONS

# 9.1 HP350S, HP550S & HP1000S



	HP350S	HP550S	HP1000S
OVERALL LENGTH (A)	554.0mm (21.81")	643.0mm (25.31")	867.0mm (34.13")
HANDLE LENGTH (B)	360.0mm (14.17")	490.0mm (19.29")	537.0mm (21.14")
PUMP WEIGHT	4.0kg (8.8lb)	4.6kg (10.1lb)	5.7kg (12.6lb)
GROSS KIT WEIGHT	10.4kg (11.2lb)	11.2kg (12.1lb)	13.7kg (14.6lb)



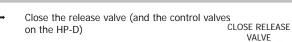
	HP350D	HP550D	HP1000D
OVERALL LENGTH (A)	580.0mm (22.83")	669.0mm (26.34")	893.0mm (35.16")
HANDLE LENGTH (B)	360.0mm (14.17")	490.0mm (19.29")	537.0mm (21.14")
PUMP WEIGHT	4.4kg (13.2lb)	5.0kg (11.0lb)	6.1kg (13.4lb)
GROSS KIT WEIGHT	5.1kg (11.2lb)	5.5kg (12.1lb)	6.6kg (14.6lb)



# 10. TROUBLESHOOTING

Problem: Hoses are connected but the tool does not advance. The pressure on the pump handle is minimal.

The release valve is in the retract (open) position (and the control valves are open on the HP-D)





Problem: Hoses are connected and the pump quickly reaches maximum pressure but the tool has not advanced

- One or more of the connectors are not fully tightened and the hydraulic oil cannot pass through from the pump to the cylinder
- Check all connectors are fully tightened and the release valve is in the fully closed position

Problem: Hoses are connected and the tool advances but there is minimal pressure on the pump handle and the handle is rising back of its own accord

- There is dirt or a damaged valve seat within the pump unit
- → The pump should be sent to an authorised Equalizer distributor for repair



Problem: The tool the hand pump is driving is advancing but does not reach full pressure

- Air could be present in the hydraulic system
- Use the airlock removal procedure as follows:
- 1. Connect the hand pump to the tool with the hydraulic hose
- Close the release valve on the pump, and prime the pump until the hydraulic cylinder is fully extended and a small pressure is achieved
- With the hand pump held above the tool and the tool in an upright position, open the release valve causing any air that is within the system to be forced up through the pump and vented into the oil reservoir
- Repeat steps 1 3 three or four times to ensure that all air is removed from the system and the tool will reach full working pressure
- Disconnect the hand pump from the hydraulic hose, grip the baseplate of the hand pump body in a vice with the pump body vertical and the main handle at the top
- 6. Remove the four nuts holding the main handle and lift off
- 7. Grip the refilling plug with pliers and extract it by pulling and twisting simultaneously. Ensure the reservoir body is held down when removing the refilling plug as pulling up on the reservoir body will release the bladder within, and oil will spill out.
- Fill the reservoir to the top with a good quality hydraulic oil of the grade 15 cSt
- Reinsert the refilling plug, wipe away any oil, and reassemble by reversing the disassembly process

